



Premium-Grade Surface-Mounted Wrap-Around Ceiling Luminaire With Optional Colored Accent Ends

Project	
Туре	
Date	
Cat #	

Application Features

Premium-grade, surface-mounted wrap-around ceiling luminaire. This luminaire's co-ordinated end caps integrate flawlessly with other design and lighting components. Regressed housing provides a floating appearance.



Specifications

Optical System

Standard diffuser is soft matt white opal acrylic designed for even and low-glare illumination. Accented translucent end caps are sonically welded and are available in a variety of patterns and colors. Standard finish is white solid. All other finishes are available through special order only.

Mounting

Mounting holes are provided within offset to prevent distortion of housing when tightening mounting fasteners. Mounts over electrical junction box. Offset mounting pads which keep luminaire level and slightly off of the mounting surface are formed within the housing.

Construction

Die and brake-formed, code gauge steel housing assembly. Inspection knockouts provided on 3/4 x 4 foot units only, for mounting to junction box. Ballast cover snaps into place eliminating the need for tools when accessing the ballast. Diffuser hinges from either side in a lift and shift manner and is self-centered for easy relamping and re-ballasting.

Finish

Pre-painted, high-reflectance white housing.

Electrical

Rotary lampholders ensure positive lamp retention. Sufficient knockouts are provided for connections and through wiring.

Approvals

Approved to CSA and UL standards.

Features

- · Shallow design
- Available with 2 or 4 lamps (T5 and T8 configurations)
- · Diffuser hinges from either side in a lift and shift manner and is self-centered for easy re-lamping and re-ballasting
- Low-profile color accent linear diffuser with contoured sides and sculpted ends
- Available in 3/4 x 4 and 1-1/2 x 4 dimensions

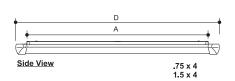
Options & Adders

- Dimmable ballast
- Consumer packaging

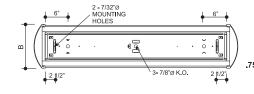
Applications

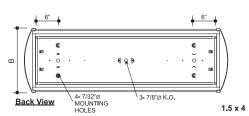
- Bathrooms
- Corridors
- Kitchens
- Recreation Rooms

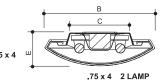
Dimensions

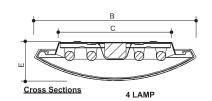


MODEL	Nominal Housing Length A	Overall Diffuser Width B	Housing Width C	Overall Diffuser Length D	Overall Height E
.75 x 4	48"	11 9/16"	6 1/4"	53 7/8"	3 9/16"
1.5 x 4	40	17"	11 13/16"	33 770	4 1/8"









വ
\simeq
_
_
두.
(7)
_
-
Q.
血
2
氘
$^{\circ}$
m.
щ,
_
=
六
\mathbf{c}
\approx

Project	
Туре	
Date	
Cat #	

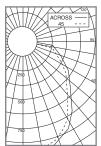
Trillium

Premium-Grade Surface-Mounted Wrap-Around Ceiling Luminaire With Optional Colored Accent Ends



Photometrics - TRI .75X4 2L - T832 - Efficiency 56%

Candle Distribution



Luminance S	Summary-CD. /	SQ.	M.
-------------	---------------	-----	----

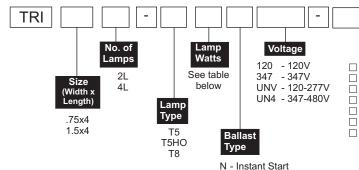
		,		
I	ANGLE	ALONG	45	ACROSS
I	45	2452	2153	2133
I	55	2362	2004	1991
I	65	2184	1789	1830
I	75	1809	1534	1686
	85	1420	1349	1639

Candle Power Summary

ZONE	LUMENS	% LAMP	% LUMINAIRE
0 - 30	803.30	13.60	24.40
0 - 40	1327.80	22.50	40.30
0 - 60	2409.10	40.80	73.10
0 - 90	3294.30	55.80	100.00
40 - 90	-	-	-
60 - 90	885.20	15.00	26.90
90 - 180	-	-	-
0 - 180	3294.30	55.80	100.00

Options

Ordering



P - Program Start R - Rapid Start

Packaging Options

Ballast Options

B02

B04

B08 B09

B03

B33

B34

Pack Bulk/ Pallet Packed and/or Wrapped K0 П Pack Consumer

(See Option Code Section For More Information)

Ballast - High Ballast Factor

Ballast - Low Ballast Factor

Dimming Addressable Digital (dali)
Dimming Low Voltage (0-10v)
Dimming Line Voltage

Emergency Lighting Battery Pack 1-lamp

Emergency Lighting Battery Pack 2-lamp

K11

TRI1.5x42L-T832PUNV-E10

Lamp Watts

Example:

	Nom. Lamp Watts		
Size	T5	T5HO	Т8
.75x4	28	54	32
1.5x4	28	54	32

Other options may be available consult factory. Specifications and data subject to change without notice.

End Cap Finish Options (select one only) (white solid is standard)

E01	Alabaster
E03	Black Marble
E05	Ivory Marble
E10	White

Approval and Rating Options

Dual CSA and USA Market